# **Under 7 Mid**

## **GROUP A FIXTURES**

| 09:00 | Wideopen Rockets             | 3 | : | 0 | Westerhope United<br>Yellows | Pitch 1A |
|-------|------------------------------|---|---|---|------------------------------|----------|
| 09:15 | Hetton Juniors<br>Roma       | 0 |   | 1 | Harton & Westoe<br>Forza     | Pitch 1A |
| 09:30 | Westerhope United<br>Yellows | 0 | : | 5 | Athletico Beamish            | Pitch 1A |
| 09:45 | Wideopen Rockets             | 2 |   | 0 | Hetton Juniors<br>Roma       | Pitch 1A |
| 10:00 | Athletico Beamish            | 2 |   | 0 | Harton & Westoe<br>Forza     | Pitch 1A |
| 10:15 | Westerhope United<br>Yellows | 1 |   | 2 | Hetton Juniors<br>Roma       | Pitch 1A |
| 10:30 | Harton & Westoe<br>Forza     | 1 |   | 3 | Wideopen Rockets             | Pitch 1A |
| 10:45 | Hetton Juniors<br>Roma       | 0 |   | 3 | Athletico Beamish            | Pitch 1A |
| 11:00 | Harton & Westoe<br>Forza     | 4 | : | 0 | Westerhope United<br>Yellows | Pitch 1A |
| 11:15 | Athletico Beamish            | 2 |   | 4 | Wideopen Rockets             | Pitch 1A |

## **GROUP A LEAGUE STANDINGS**

| POS | TEAM                         | GP | W | D | L | GF | GA | GD  | PTS |
|-----|------------------------------|----|---|---|---|----|----|-----|-----|
| 1   | Wideopen Rockets             | 4  | 4 | 0 | 0 | 12 | 3  | 9   | 12  |
| 2   | Athletico Beamish            | 4  | 3 | 0 | 1 | 12 | 4  | 8   | 9   |
| 3   | Harton & Westoe Forza        | 4  | 2 | 0 | 2 | 6  | 5  | 1   | 6   |
| 4   | Hetton Juniors Roma          | 4  | 1 | 0 | 3 | 2  | 7  | -5  | 3   |
| 5   | Westerhope United<br>Yellows | 4  | 0 | 0 | 4 | 1  | 14 | -13 | 0   |

Top two teams progress to cup knockout. 3rd and 4th progress to plate knockout

# **Under 7 Mid**

### **GROUP B FIXTURES**

| 09:00 | Whitley Bay Sporting Club<br>Whites | 1 | : | 4 | Sunderland RCA                      | Pitch 1B |
|-------|-------------------------------------|---|---|---|-------------------------------------|----------|
| 09:15 | Herrington FC Greens                | 0 |   | 1 | Birtley Town Hoops                  | Pitch 1B |
| 09:30 | Sunderland RCA                      | 0 |   | 4 | Harton & Westoe Real                | Pitch 1B |
| 09:45 | Whitley Bay Sporting Club<br>Whites | 2 |   | 3 | Herrington FC Greens                | Pitch 1B |
| 10:00 | Harton & Westoe Real                | 2 |   | 0 | Birtley Town Hoops                  | Pitch 1B |
| 10:15 | Sunderland RCA                      | 0 |   | 0 | Herrington FC Greens                | Pitch 1B |
| 10:30 | Birtley Town Hoops                  | 5 | : | 0 | Whitley Bay Sporting Club<br>Whites | Pitch 1B |
| 10:45 | Herrington FC Greens                | 1 |   | 1 | Harton & Westoe Real                | Pitch 1B |
| 11:00 | Birtley Town Hoops                  | 1 | : | 1 | Sunderland RCA                      | Pitch 1B |
| 11:15 | Harton & Westoe Real                | 3 | : | 0 | Whitley Bay Sporting Club<br>Whites | Pitch 1B |

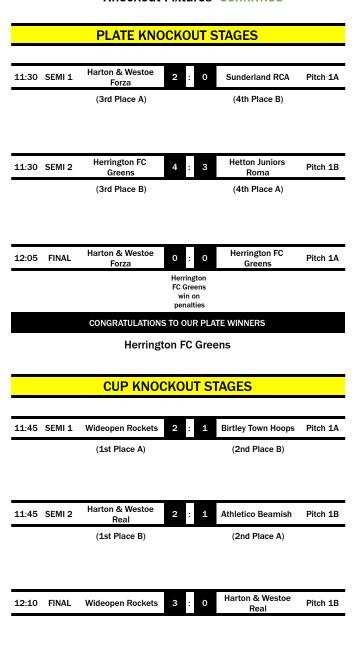
## **GROUP B LEAGUE STANDINGS**

| POS | TEAM                                | GP | W | D | L | GF | GA | GD  | PTS |
|-----|-------------------------------------|----|---|---|---|----|----|-----|-----|
| 1   | Harton & Westoe Real                | 4  | 3 | 1 | 0 | 10 | 1  | 9   | 10  |
| 2   | Birtley Town Hoops                  | 4  | 2 | 1 | 1 | 7  | 3  | 4   | 7   |
| 3   | Herrington FC Greens                | 4  | 1 | 2 | 1 | 4  | 4  | 0   | 5   |
| 4   | Sunderland RCA                      | 4  | 1 | 2 | 1 | 5  | 6  | -1  | 5   |
| 5   | Whitley Bay Sporting Club<br>Whites | 4  | 0 | 0 | 4 | 3  | 15 | -12 | 0   |

Top two teams progress to cup knockout. 3rd and 4th teams progress to plate knockout

# Under 7 Mid Knockout

**Knockout Fixtures Confirmed** 



CONGRATULATIONS TO OUR CUP WINNERS

Wideopen Rockets

# **Under 8 Mid**

### **GROUP A FIXTURES**

| 09:00 | Washington United<br>Greens  | 2 | : | 0 | Silksworth Youth FC<br>Blues | Pitch 1C |
|-------|------------------------------|---|---|---|------------------------------|----------|
| 09:15 | Norton & Stockton<br>Blacks  | 1 | : | 1 | Escomb FC                    | Pitch 1C |
| 09:30 | Silksworth Youth FC<br>Blues | 1 | : | 0 | Chilton Juniors              | Pitch 1C |
| 09:45 | Washington United<br>Greens  | 1 | : | 0 | Norton & Stockton<br>Blacks  | Pitch 1C |
| 10:00 | Chilton Juniors              | 1 |   | 2 | Escomb FC                    | Pitch 1C |
| 10:15 | Silksworth Youth FC<br>Blues | 4 |   | 1 | Norton & Stockton<br>Blacks  | Pitch 1C |
| 10:30 | Escomb FC                    | 1 |   | 0 | Washington United<br>Greens  | Pitch 1C |
| 10:45 | Norton & Stockton<br>Blacks  | 1 |   | 0 | Chilton Juniors              | Pitch 1C |
| 11:00 | Escomb FC                    | 2 | : | 0 | Silksworth Youth FC<br>Blues | Pitch 1C |
| 11:15 | Chilton Juniors              | 0 | : | 4 | Washington United<br>Greens  | Pitch 1C |

## **GROUP A LEAGUE STANDINGS**

| POS | TEAM                         | GP | W | D | L | GF | GA | GD | PTS |
|-----|------------------------------|----|---|---|---|----|----|----|-----|
| 1   | Escomb FC                    | 4  | 3 | 1 | 0 | 6  | 2  | 4  | 10  |
| 2   | Washington United<br>Greens  | 4  | 3 | 0 | 1 | 7  | 1  | 6  | 9   |
| 3   | Silksworth Youth FC<br>Blues | 4  | 2 | 0 | 2 | 5  | 5  | 0  | 6   |
| 4   | Norton & Stockton<br>Blacks  | 4  | 1 | 1 | 2 | 3  | 6  | -3 | 4   |
| 5   | Chilton Juniors              | 4  | 0 | 0 | 4 | 1  | 8  | -7 | 0   |

Top two teams progress to cup knockout. 3rd and 4th progress to plate knockout

# **Under 8 Mid**

## **GROUP B FIXTURES**

## **GROUP B LEAGUE STANDINGS**

GF GA GD

6 4 2

2 3 -1

5 7 -2

6 -2

3

PTS

8

8

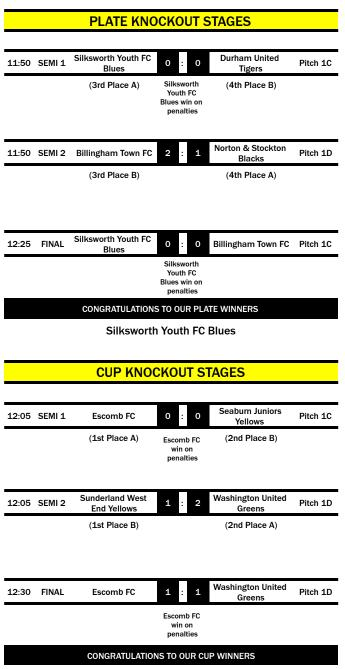
3

| 09:00 | Sunderland West End<br>Yellows      | 0 | : | 0 | Seaburn Juniors<br>Yellows          | Pitch 1D |        |                                     |                |       |   |     |
|-------|-------------------------------------|---|---|---|-------------------------------------|----------|--------|-------------------------------------|----------------|-------|---|-----|
| 09:15 | Hebburn Town Juniors<br>Gold Madrid | 2 | : | 2 | Durham United Tigers                | Pitch 1D | POS    | TEAM                                | GP             | W     | D | L   |
| 09:30 | Seaburn Juniors<br>Yellows          | 1 | : | 0 | Billingham Town FC                  | Pitch 1D | 1      | Sunderland West End<br>Yellows      | 4              | 2     | 2 | 0   |
| 09:45 | Sunderland West End<br>Yellows      | 2 | : | 1 | Hebburn Town Juniors<br>Gold Madrid | Pitch 1D | 2      | Seaburn Juniors<br>Yellows          | 4              | 2     | 2 | 0   |
| 10:00 | Billingham Town FC                  | 0 | : | 0 | Durham United Tigers                | Pitch 1D | 3      | Billingham Town FC                  | 4              | 0     | 3 | 1   |
| 10:15 | Seaburn Juniors<br>Yellows          | 2 | : | 1 | Hebburn Town Juniors<br>Gold Madrid | Pitch 1D | 4      | Durham United Tigers                | 4              | 0     | 3 | 1   |
| 10:30 | Durham United Tigers                | 0 | : | 2 | Sunderland West End<br>Yellows      | Pitch 1D | 5      | Hebburn Town Juniors<br>Gold Madrid | 4              | 0     | 2 | 2   |
| 10:45 | Hebburn Town Juniors<br>Gold Madrid | 0 | : | 0 | Billingham Town FC                  | Pitch 1D | Top tw | vo teams progress to cup<br>p       | knod<br>late k |       |   | and |
| 11:00 | Durham United Tigers                | 3 | : | 3 | Seaburn Juniors<br>Yellows          | Pitch 1D |        | Final League Table                  | Conf           | irmed | d |     |
| 11:15 | Billingham Town FC                  | 2 | : | 2 | Sunderland West End<br>Yellows      | Pitch 1D | •      |                                     |                |       |   |     |

d 4th teams progress to

# Under 8 Mid Knockout

**Knockout Fixtures Confirmed** 



**Escomb FC** 

# **Under 9 Mid**

## **GROUP A FIXTURES**

| 09:00 | Washington<br>Jaguars      | 1     | : | 0 | Rutherford AFC             | Pitch 2A |
|-------|----------------------------|-------|---|---|----------------------------|----------|
| 09:15 | North East Skills<br>Golds | 0 : 0 |   | 0 | New Fordley<br>Yellows     | Pitch 2A |
| 09:30 | Rutherford AFC             | 0     |   | 3 | Guisborough Royals         | Pitch 2A |
| 09:45 | Washington<br>Jaguars      | 0     |   | 0 | North East Skills<br>Golds | Pitch 2A |
| 10:00 | Guisborough Royals         | 1     |   | 1 | New Fordley<br>Yellows     | Pitch 2A |
| 10:15 | Rutherford AFC             | 1     | : | 1 | North East Skills<br>Golds | Pitch 2A |
| 10:30 | New Fordley<br>Yellows     | 2     | : | 0 | Washington<br>Jaguars      | Pitch 2A |
| 10:45 | North East Skills<br>Golds | 0     | : | 0 | Guisborough Royals         | Pitch 2A |
| 11:00 | New Fordley<br>Yellows     | 3     | : | 0 | Rutherford AFC             | Pitch 2A |
| 11:15 | Guisborough Royals         | 0     | : | 1 | Washington<br>Jaguars      | Pitch 2A |

## **GROUP A LEAGUE STANDINGS**

| POS | TEAM                    | GP | W | D | L | GF | GA | GD | PTS |
|-----|-------------------------|----|---|---|---|----|----|----|-----|
| 1   | New Fordley Yellows     | 4  | 2 | 2 | 0 | 6  | 1  | 5  | 8   |
| 2   | Washington Jaguars      | 4  | 2 | 1 | 1 | 2  | 2  | 0  | 7   |
| 3   | Guisborough Royals      | 4  | 1 | 2 | 1 | 4  | 2  | 2  | 5   |
| 4   | North East Skills Golds | 4  | 0 | 4 | 0 | 1  | 1  | 0  | 4   |
| 5   | Rutherford AFC          | 4  | 0 | 1 | 3 | 1  | 8  | -7 | 1   |

Top two teams progress to cup knockout. 3rd and 4th progress to plate knockout

# **Under 9 Mid**

## **GROUP B FIXTURES**

| 09:00 | Silksworth Youth FC<br>Blues | 2 | : | 0 | Redheugh Reds                | Pitch 2C |
|-------|------------------------------|---|---|---|------------------------------|----------|
| 09:15 | North East Elite<br>Greens   | 0 | : | 1 | Leon FC Whites               | Pitch 2C |
| 09:30 | Redheugh Reds                | 0 |   | 4 | Chilton Juniors              | Pitch 2C |
| 09:45 | Silksworth Youth FC<br>Blues | 1 | : | 1 | North East Elite<br>Greens   | Pitch 2C |
| 10:00 | Chilton Juniors              | 0 |   | 0 | Leon FC Whites               | Pitch 2C |
| 10:15 | Redheugh Reds                | 0 |   | 2 | North East Elite<br>Greens   | Pitch 2C |
| 10:30 | Leon FC Whites               | 1 | : | 0 | Silksworth Youth FC<br>Blues | Pitch 2C |
| 10:45 | North East Elite<br>Greens   | 1 | : | 2 | Chilton Juniors              | Pitch 2C |
| 11:00 | Leon FC Whites               | 3 | : | 1 | Redheugh Reds                | Pitch 2C |
| 11:15 | Chilton Juniors              | 0 | : | 1 | Silksworth Youth FC<br>Blues | Pitch 2C |

### **GROUP B LEAGUE STANDINGS**

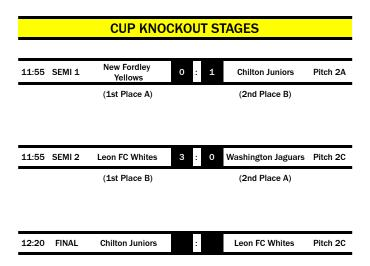
| POS | TEAM                         | GP | W | D | L | GF | GA | GD  | PTS |
|-----|------------------------------|----|---|---|---|----|----|-----|-----|
| 1   | Leon FC Whites               | 4  | 3 | 1 | 0 | 5  | 1  | 4   | 10  |
| 2   | Chilton Juniors              | 4  | 2 | 1 | 1 | 6  | 2  | 4   | 7   |
| 3   | Silksworth Youth FC<br>Blues | 4  | 2 | 1 | 1 | 4  | 2  | 2   | 7   |
| 4   | North East Elite Greens      | 4  | 1 | 1 | 2 | 4  | 4  | 0   | 4   |
| 5   | Redheugh Reds                | 4  | 0 | 0 | 4 | 1  | 11 | -10 | 0   |

Top two teams progress to cup knockout. 3rd and 4th teams progress to plate knockout

# Under 9 Mid Knockout

**Knockout Fixtures Confirmed** 

|       |        | PLATE KNO                    | CK | Ol | JT S | STAGES                       |          |
|-------|--------|------------------------------|----|----|------|------------------------------|----------|
|       |        |                              |    |    |      |                              |          |
| 11:40 | SEMI 1 | Guisborough Royals           | 0  |    | 1    | North East Elite<br>Greens   | Pitch 2A |
|       |        | (3rd Place A)                |    |    |      | (4th Place B)                |          |
|       |        |                              |    |    |      |                              |          |
|       |        |                              |    |    |      |                              |          |
|       |        |                              |    |    |      |                              |          |
| 11:40 | SEMI 2 | Silksworth Youth FC<br>Blues | 3  |    | 0    | North East Skills<br>Golds   | Pitch 2C |
|       |        | (3rd Place B)                |    |    |      | (4th Place A)                |          |
|       |        |                              |    |    |      |                              |          |
|       |        |                              |    |    |      |                              |          |
|       |        |                              |    |    |      |                              |          |
| 12:15 | FINAL  | North East Elite<br>Greens   |    |    |      | Silksworth Youth FC<br>Blues | Pitch 2A |
|       |        |                              |    |    |      |                              |          |
|       |        |                              |    |    |      |                              |          |
|       |        |                              |    |    |      |                              |          |
|       |        |                              |    |    |      |                              |          |



# **Under 12 Mid**

## **GROUP FIXTURES**

| 09:00 | Riverside Juniors whites    | 2 | : | 0 | Riverside Oranges           | Pitch 3A |
|-------|-----------------------------|---|---|---|-----------------------------|----------|
| 09:00 | Normanby United FC          | 0 | : | 2 | Killingworth Yellows        | Pitch 3B |
| 09:20 | Riverside Juniors<br>Blues  | 0 | : | 2 | Hebburn Involve<br>Sparks   | Pitch 3A |
| 09:20 | Riverside Juniors<br>whites | 0 | : | 1 | Killingworth Yellows        | Pitch 3B |
| 09:40 | Riverside Juniors<br>Blues  | 0 | : | 0 | Normanby United FC          | Pitch 3A |
| 09:40 | Hebburn Involve<br>Sparks   | 0 | : | 1 | Riverside Oranges           | Pitch 3B |
| 10:00 | Riverside Juniors<br>whites | 0 | : | 2 | Riverside Juniors<br>Blues  | Pitch 3A |
| 10:00 | Riverside Oranges           | 0 |   | 0 | Killingworth Yellows        | Pitch 3B |
| 10:20 | Hebburn Involve<br>Sparks   | 2 |   | 2 | Normanby United FC          | Pitch 3A |
| 10:20 | Killingworth Yellows        | 5 |   | 0 | Riverside Juniors<br>Blues  | Pitch 3B |
| 10:40 | Normanby United FC          | 0 | : | 0 | Riverside Oranges           | Pitch 3A |
| 10:40 | Hebburn Involve<br>Sparks   | 0 | : | 1 | Riverside Juniors<br>whites | Pitch 3B |
| 11:00 | Riverside Oranges           | 2 | : | 0 | Riverside Juniors<br>Blues  | Pitch 3A |
| 11:00 | Killingworth Yellows        | 2 | : | 0 | Hebburn Involve<br>Sparks   | Pitch 3B |
| 11:20 | Normanby United FC          | 0 | : | 0 | Riverside Juniors<br>whites | Pitch 3A |

### **GROUP LEAGUE STANDINGS**

| POS | TEAM                        | GP | W | D | L | GF | GA | GD | PTS |
|-----|-----------------------------|----|---|---|---|----|----|----|-----|
| 1   | Killingworth Yellows        | 5  | 4 | 1 | 0 | 10 | 0  | 10 | 13  |
| 2   | Riverside Oranges           | 5  | 2 | 2 | 1 | 3  | 2  | 1  | 8   |
| 3   | Riverside Juniors<br>whites | 5  | 2 | 1 | 2 | 3  | 3  | 0  | 7   |
| 4   | Hebburn Involve<br>Sparks   | 5  | 1 | 1 | 3 | 4  | 6  | -2 | 4   |
| 5   | Normanby United FC          | 5  | 0 | 4 | 1 | 2  | 4  | -2 | 4   |
| 6   | Riverside Juniors Blues     | 5  | 1 | 1 | 3 | 2  | 9  | -7 | 4   |

Top two teams progress to cup knockout. Remaining teams progress to plate knockout

# Under 12 Mid Knockout

**Knockout Fixtures Confirmed** 

|       |        | PLATE KNO                 | CKC     | UT S   | STAGES                     |           |
|-------|--------|---------------------------|---------|--------|----------------------------|-----------|
|       |        |                           |         |        |                            |           |
| 11:45 | SEMI 1 | Riverside Juniors whites  | 2       | 0      | Riverside Juniors<br>Blues | Pitch 3A  |
|       |        | (3rd Place)               |         |        | (6th Place)                |           |
|       |        |                           |         |        |                            |           |
|       |        |                           |         |        |                            |           |
| 11:45 | SEMI 2 | Hebburn Involve<br>Sparks | 0       | 0      | Normanby United FC         | Pitch 3B  |
|       |        | (4th Place)               | Norm    |        | (5th Place)                |           |
|       |        |                           | win     |        |                            |           |
|       |        |                           | pone    |        |                            |           |
| 12:10 | FINAL  | Riverside Juniors         | 1       | 2      | Normanby United            | Pitch 3A  |
| 12:10 | FINAL  | whites                    | 1       | 2      | FC                         | PILCII SA |
|       |        |                           |         |        |                            |           |
|       |        |                           |         |        |                            |           |
|       |        | CONGRATULATIONS           | S TO 01 | JR PLA | TE WINNERS                 |           |
|       |        | Normar                    | ıby U   | nited  | FC                         |           |
|       |        |                           |         |        |                            |           |
|       |        | CUP KNO                   | CKOL    | JT S   | <b>TAGES</b>               |           |
|       |        |                           |         |        |                            |           |
| 12:05 | FINAL  | Killingworth Yellows      | 1       | 2      | Riverside Oranges          | Pitch 3B  |
|       |        | (1st Place)               |         |        | (2nd Place)                |           |
|       |        |                           |         |        |                            |           |
|       |        | CONGRATULATION            | NS TO ( | OUR CU | P WINNERS                  |           |

**Riverside Oranges** 

# **Under 7 Gen Low**

## **GROUP A FIXTURES**

| 13:30 | Wrekenton Nou Camp            | 3 | : | 1 | South Shields Whites          | Pitch 1A |
|-------|-------------------------------|---|---|---|-------------------------------|----------|
| 13:45 | Norton & Stockton<br>Ancients | 1 | : | 1 | North East Sport<br>Demons    | Pitch 1A |
| 14:00 | South Shields Whites          | 0 | : | 4 | Blyth Spartans whites         | Pitch 1A |
| 14:15 | Wrekenton Nou Camp            | 0 | : | 0 | Norton & Stockton<br>Ancients | Pitch 1A |
| 14:30 | Blyth Spartans whites         | 1 | : | 1 | North East Sport<br>Demons    | Pitch 1A |
| 14:45 | South Shields Whites          | 0 | : | 4 | Norton & Stockton<br>Ancients | Pitch 1A |
| 15:00 | North East Sport<br>Demons    | 0 | : | 3 | Wrekenton Nou Camp            | Pitch 1A |
| 15:15 | Norton & Stockton<br>Ancients | 1 | : | 1 | Blyth Spartans whites         | Pitch 1A |
| 15:30 | North East Sport<br>Demons    | 0 | : | 1 | South Shields Whites          | Pitch 1A |
| 15:45 | Blyth Spartans whites         | 0 | : | 0 | Wrekenton Nou Camp            | Pitch 1A |

## **GROUP A LEAGUE STANDINGS**

| POS | TEAM                          | GP | W | D | L | GF | GA | GD | PTS |
|-----|-------------------------------|----|---|---|---|----|----|----|-----|
| 1   | Wrekenton Nou Camp            | 4  | 2 | 2 | 0 | 6  | 1  | 5  | 8   |
| 2   | Norton & Stockton<br>Ancients | 4  | 1 | 3 | 0 | 6  | 2  | 4  | 6   |
| 3   | Blyth Spartans whites         | 4  | 1 | 3 | 0 | 6  | 2  | 4  | 6   |
| 4   | South Shields Whites          | 4  | 1 | 0 | 3 | 2  | 11 | -9 | 3   |
| 5   | North East Sport<br>Demons    | 4  | 0 | 2 | 2 | 2  | 6  | -4 | 2   |

Top two teams progress to cup knockout. 3rd and 4th progress to plate knockout

# **Under 7 Gen Low**

## **GROUP B FIXTURES**

| 13:30 | Velocity Dragons            | 3 | : | 1 | Silksworth Youth FC<br>Reds | Pitch 1B |
|-------|-----------------------------|---|---|---|-----------------------------|----------|
| 13:45 | North East Sport<br>Dragons | 1 |   | 1 | Herrington FC               | Pitch 1B |
| 14:00 | Silksworth Youth FC<br>Reds | 1 |   | 0 | Billingham town             | Pitch 1B |
| 14:15 | Velocity Dragons            | 1 | : | 0 | North East Sport<br>Dragons | Pitch 1B |
| 14:30 | Billingham town             | 0 |   | 1 | Herrington FC               | Pitch 1B |
| 14:45 | Silksworth Youth FC<br>Reds | 0 | : | 2 | North East Sport<br>Dragons | Pitch 1B |
| 15:00 | Herrington FC               | 0 |   | 3 | Velocity Dragons            | Pitch 1B |
| 15:15 | North East Sport<br>Dragons | 2 | : | 1 | Billingham town             | Pitch 1B |
| 15:30 | Herrington FC               | 1 | : | 1 | Silksworth Youth FC<br>Reds | Pitch 1B |
| 15:45 | Billingham town             | 2 | : | 4 | Velocity Dragons            | Pitch 1B |

## **GROUP B LEAGUE STANDINGS**

| POS | TEAM                        | GP | W | D | L | GF | GA | GD | PTS |
|-----|-----------------------------|----|---|---|---|----|----|----|-----|
| 1   | Velocity Dragons            | 4  | 4 | 0 | 0 | 11 | 3  | 8  | 12  |
| 2   | North East Sport<br>Dragons | 4  | 2 | 1 | 1 | 5  | 3  | 2  | 7   |
| 3   | Herrington FC               | 4  | 1 | 2 | 1 | 3  | 5  | -2 | 5   |
| 4   | Silksworth Youth FC<br>Reds | 4  | 1 | 1 | 2 | 3  | 6  | -3 | 4   |
| 5   | Billingham town             | 4  | 0 | 0 | 4 | 3  | 8  | -5 | 0   |

Top two teams progress to cup knockout. 3rd and 4th teams progress to plate knockout

# Under 7 Gen Low Knockout

**Knockout Fixtures Confirmed** 

| PLATE KNOCKOUT STAGES |        |  |                      |   |  |          |  |  |  |  |
|-----------------------|--------|--|----------------------|---|--|----------|--|--|--|--|
|                       |        | I LAIL NING  | <del>/CNOC</del>     | <u>, , , , , , , , , , , , , , , , , , , </u> | TAGES  |          |  |  |  |  |
| 16:10                 | SEMI 1 | Blyth Spartans<br>whites   | 2 :                  | 0   | Silksworth Youth FC<br>Reds  | Pitch 1A |  |  |  |  |
|                       |        | (3rd Place A)  |                      |   | (4th Place B)  |          |  |  |  |  |
|                       |        |  |                      |   |  |          |  |  |  |  |
| 16:10                 | SEMI 2 | Herrington FC  | 5 :                  | 0   | South Shields<br>Whites  | Pitch 1B |  |  |  |  |
|                       |        | (3rd Place B)  |                      |   | (4th Place A)  |          |  |  |  |  |
|                       |        |  |                      |   |  |          |  |  |  |  |
| 16:45                 | FINAL  | Blyth Spartans whites  | 2 :                  | 1   | Herrington FC  | Pitch 1A |  |  |  |  |
|                       |        | congratulation<br>Blyth Sp   |                      |   |  |          |  |  |  |  |
|                       |        |  |                      |   |  |          |  |  |  |  |
|                       |        | CUP KNO  | CKOUT                | <mark>ا S</mark>                              | <b>TAGES</b>   |          |  |  |  |  |
| 16:25                 | SEMI 1 | CUP KNO  | <b>CKOU</b> T<br>0 : | <mark>1</mark>                                | North East Sport   | Pitch 1A |  |  |  |  |
| 16:25                 | SEMI 1 | Wrekenton Nou  |                      |   | North East Sport   | Pitch 1A |  |  |  |  |
| 16:25                 | SEMI 1 | Wrekenton Nou<br>Camp  |                      |   | North East Sport<br>Dragons  | Pitch 1A |  |  |  |  |
|                       | SEMI 1 | Wrekenton Nou<br>Camp  |                      |   | North East Sport<br>Dragons  | Pitch 1A |  |  |  |  |
|                       |        | Wrekenton Nou<br>Camp<br>(1st Place A)   | 0 :                  | 1   | North East Sport<br>Dragons<br>(2nd Place B)<br>Norton & Stockton                              |          |  |  |  |  |
|                       |        | Wrekenton Nou<br>Camp<br>(1st Place A)<br>Velocity Dragons                         | 0 :                  | 1   | North East Sport<br>Dragons<br>(2nd Place B)<br>Norton & Stockton<br>Ancients                  |          |  |  |  |  |
|                       |        | Wrekenton Nou<br>Camp<br>(1st Place A)<br>Velocity Dragons                         | 0 :                  | 1   | North East Sport<br>Dragons<br>(2nd Place B)<br>Norton & Stockton<br>Ancients                  |          |  |  |  |  |
| 16:25                 | SEMI 2 | Wrekenton Nou Camp (1st Place A)  Velocity Dragons (1st Place B)  North East Sport | 1 :                  | 1<br>0  | North East Sport<br>Dragons<br>(2nd Place B)<br>Norton & Stockton<br>Ancients<br>(2nd Place A) | Pitch 1B |  |  |  |  |

**Velocity Dragons** 

# **Under 8 Gen Low**

## **GROUP A FIXTURES**

| 13:30 | whickham FC Girls                | 2 | : | 2 | Sunderland City<br>Juniors Quinn | Pitch 1C |
|-------|----------------------------------|---|---|---|----------------------------------|----------|
| 13:44 | South Park Rangers               | 0 |   | 0 | North East Sport<br>Panthers     | Pitch 1C |
| 13:58 | Sunderland City<br>Juniors Quinn | 3 |   | 1 | Cramlington United<br>Panthers   | Pitch 1C |
| 14:12 | whickham FC Girls                | 0 |   | 3 | South Park Rangers               | Pitch 1C |
| 14:26 | Cramlington United<br>Panthers   | 1 |   | 2 | North East Sport<br>Panthers     | Pitch 1C |
| 14:40 | Sunderland City<br>Juniors Quinn | 1 | : | 2 | South Park Rangers               | Pitch 1C |
| 14:54 | North East Sport<br>Panthers     | 2 | : | 1 | whickham FC Girls                | Pitch 1C |
| 15:08 | South Park Rangers               | 1 | : | 1 | Cramlington United<br>Panthers   | Pitch 1C |
| 15:22 | North East Sport<br>Panthers     | 0 | : | 1 | Sunderland City<br>Juniors Quinn | Pitch 1C |
| 15:36 | Cramlington United<br>Panthers   | 1 | : | 1 | whickham FC Girls                | Pitch 1C |

## **GROUP A LEAGUE STANDINGS**

| POS | TEAM                             | GP | W | D | L | GF | GA | GD | PTS |
|-----|----------------------------------|----|---|---|---|----|----|----|-----|
| 1   | South Park Rangers               | 4  | 2 | 2 | 0 | 6  | 2  | 4  | 8   |
| 2   | Sunderland City<br>Juniors Quinn | 4  | 2 | 1 | 1 | 7  | 5  | 2  | 7   |
| 3   | North East Sport<br>Panthers     | 4  | 2 | 1 | 1 | 4  | 3  | 1  | 7   |
| 4   | Cramlington United<br>Panthers   | 4  | 0 | 2 | 2 | 4  | 7  | -3 | 2   |
| 5   | whickham FC Girls                | 4  | 0 | 2 | 2 | 4  | 8  | -4 | 2   |

Top two teams progress to cup knockout. 3rd and 4th progress to plate knockout

# **Under 8 Gen Low**

## **GROUP B FIXTURES**

| 13:30 | West Allotment Celtic<br>Juniors | 1 | : | 3 | St Francis Royals                | Pitch 1D |
|-------|----------------------------------|---|---|---|----------------------------------|----------|
| 13:50 | Washington Athletic<br>Eindhoven | 0 | : | 4 | North East Skills Gold           | Pitch 1D |
| 14:15 | Washington Athletic<br>Eindhoven | 2 |   | 4 | West Allotment Celtic<br>Juniors | Pitch 1D |
| 14:35 | St Francis Royals                | 1 | : | 3 | North East Skills Gold           | Pitch 1D |
| 15:00 | North East Skills Gold           | 1 | : | 1 | West Allotment Celtic<br>Juniors | Pitch 1D |
| 15:20 | St Francis Royals                | 4 | : | 3 | Washington Athletic<br>Eindhoven | Pitch 1D |

### **GROUP B LEAGUE STANDINGS**

| POS | TEAM                             | GP | W | D | L | GF | GA | GD | PTS |
|-----|----------------------------------|----|---|---|---|----|----|----|-----|
| 1   | North East Skills Gold           | 3  | 2 | 1 | 0 | 8  | 2  | 6  | 7   |
| 2   | St Francis Royals                | 3  | 2 | 0 | 1 | 8  | 7  | 1  | 6   |
| 3   | West Allotment Celtic<br>Juniors | 3  | 1 | 1 | 1 | 6  | 6  | 0  | 4   |
| 4   | Washington Athletic<br>Eindhoven | 3  | 0 | 0 | 3 | 5  | 12 | -7 | 0   |

Top two teams progress to cup knockout. Remaining teams progress to plate knockout

# Under 8 Gen Low Knockout

**Knockout Fixtures Confirmed** 

|       |        | PLATE KNO  | <mark>CKO</mark> | UT S  | STAGES   |          |
|-------|--------|--|------------------|-------|--|----------|
| 16:10 | SEMI 1 | North East Sport<br>Panthers   | 1 :              | 0     | Washington Athletic<br>Eindhoven                         | Pitch 1C |
|       |        | (3rd Place A)  |                  |       | (4th Place B)  |          |
| 16:10 | SEMI 2 | West Allotment<br>Celtic Juniors   | 2 :              | 0     | Cramlington United<br>Panthers                           | Pitch 1D |
|       |        | (3rd Place B)  |                  |       | (4th Place A)  |          |
| 16:45 | FINAL  | North East Sport   | 1 :              | 0     | West Allotment<br>Celtic Juniors                         | Pitch 10 |
|       | TINAL  | Panthers   |                  |       |  |          |
|       | TINAL  |  |                  |       |  |          |
|       | THAL   | CONGRATULATIONS  North East  |                  |       | ITE WINNERS  |          |
|       | TIVAL  | CONGRATULATIONS  | t Spor           | t Par | NTE WINNERS  |          |
| 16:25 | SEMI 1 | congratulations<br>North East  | t Spor           | t Par | NTE WINNERS  | Pitch 10 |
| 16:25 |        | CONGRATULATIONS  North East  CUP KNOO                                    | t Spor           | t Par | TAGES  | Pitch 10 |
| 16:25 |        | CONGRATULATIONS  North East  CUP KNOO  South Park Rangers  (1st Place A) | t Spor           | t Par | TAGES  St Francis Royals  (2nd Place B)  Sunderland City |          |
|       | SEMI 1 | CUP KNOO  South Park Rangers  (1st Place A)                              | t Spor           | t Par | TAGES  St Francis Royals  (2nd Place B)                  | Pitch 10 |

CONGRATULATIONS TO OUR CUP WINNERS

**Sunderland City Juniors Quinn** 

# **Under 9 Gen Low**

## **GROUP A FIXTURES**

| 13:30 | Whitley Bay Sporting<br>Club Reds | 1 | : | 0 | West Denton<br>Development        | Pitch 2B |
|-------|-----------------------------------|---|---|---|-----------------------------------|----------|
| 13:45 | Shotton Colts                     | 0 | : | 0 | Gateshead Juniors                 | Pitch 2B |
| 14:00 | West Denton<br>Development        | 0 |   | 2 | Chilton Juniors Reds              | Pitch 2B |
| 14:15 | Whitley Bay Sporting<br>Club Reds | 0 |   | 0 | Shotton Colts                     | Pitch 2B |
| 14:30 | Chilton Juniors Reds              | 1 |   | 0 | Gateshead Juniors                 | Pitch 2B |
| 14:45 | West Denton<br>Development        | 0 | : | 0 | Shotton Colts                     | Pitch 2B |
| 15:00 | Gateshead Juniors                 | 2 | : | 0 | Whitley Bay Sporting<br>Club Reds | Pitch 2B |
| 15:15 | Shotton Colts                     | 0 | : | 0 | Chilton Juniors Reds              | Pitch 2B |
| 15:30 | Gateshead Juniors                 | 1 | : | 0 | West Denton<br>Development        | Pitch 2B |
| 15:45 | Chilton Juniors Reds              | 1 | : | 2 | Whitley Bay Sporting<br>Club Reds | Pitch 2B |

## **GROUP A LEAGUE STANDINGS**

| POS | TEAM                              | GP | W | D | L | GF | GA | GD | PTS |
|-----|-----------------------------------|----|---|---|---|----|----|----|-----|
| 1   | Chilton Juniors Reds              | 4  | 2 | 1 | 1 | 4  | 2  | 2  | 7   |
| 2   | Gateshead Juniors                 | 4  | 2 | 1 | 1 | 3  | 1  | 2  | 7   |
| 3   | Whitley Bay Sporting<br>Club Reds | 4  | 2 | 1 | 1 | 3  | 3  | 0  | 7   |
| 4   | Shotton Colts                     | 4  | 0 | 4 | 0 | 0  | 0  | 0  | 4   |
| 5   | West Denton<br>Development        | 4  | 0 | 1 | 3 | 0  | 4  | -4 | 1   |

Top two teams progress to cup knockout. 3rd and 4th progress to plate knockout

# **Under 9 Gen Low**

### **GROUP B FIXTURES**

| 13:30 | Whitley Bay FC<br>Lazio        | 0 | : | 0 | Washington AFC<br>Tigers       | Pitch 2C |
|-------|--------------------------------|---|---|---|--------------------------------|----------|
| 13:45 | Prissick Rovers<br>Athletic    | 2 | : | 0 | Cramlington Blue<br>Star Milan | Pitch 2C |
| 14:00 | Washington AFC<br>Tigers       | 0 | : | 1 | Blyth Town                     | Pitch 2C |
| 14:15 | Whitley Bay FC<br>Lazio        | 0 |   | 0 | Prissick Rovers<br>Athletic    | Pitch 2C |
| 14:30 | Blyth Town                     | 1 |   | 0 | Cramlington Blue<br>Star Milan | Pitch 2C |
| 14:45 | Washington AFC<br>Tigers       | 3 | : | 1 | Prissick Rovers<br>Athletic    | Pitch 2C |
| 15:00 | Cramlington Blue<br>Star Milan | 0 | : | 0 | Whitley Bay FC<br>Lazio        | Pitch 2C |
| 15:15 | Prissick Rovers<br>Athletic    | 0 | : | 1 | Blyth Town                     | Pitch 2C |
| 15:30 | Cramlington Blue<br>Star Milan | 0 | : | 0 | Washington AFC<br>Tigers       | Pitch 2C |
| 15:45 | Blyth Town                     | 0 | : | 0 | Whitley Bay FC<br>Lazio        | Pitch 2C |

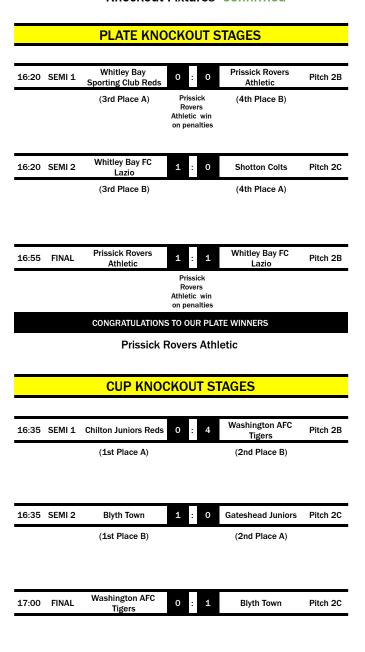
## **GROUP B LEAGUE STANDINGS**

| POS | TEAM                           | GP | W | D | L | GF | GA | GD | PTS |
|-----|--------------------------------|----|---|---|---|----|----|----|-----|
| 1   | Blyth Town                     | 4  | 3 | 1 | 0 | 3  | 0  | 3  | 10  |
| 2   | Washington AFC Tigers          | 4  | 1 | 2 | 1 | 3  | 2  | 1  | 5   |
| 3   | Whitley Bay FC Lazio           | 4  | 0 | 4 | 0 | 0  | 0  | 0  | 4   |
| 4   | Prissick Rovers<br>Athletic    | 4  | 1 | 1 | 2 | 3  | 4  | -1 | 4   |
| 5   | Cramlington Blue Star<br>Milan | 4  | 0 | 2 | 2 | 0  | 3  | -3 | 2   |

Top two teams progress to cup knockout. 3rd and 4th teams progress to plate knockout

# Under 9 Gen Low Knockout

**Knockout Fixtures Confirmed** 



CONGRATULATIONS TO OUR CUP WINNERS

**Blyth Town** 

# Under 10 Girls High

## **GROUP FIXTURES**

| 13:30 | westerhope United<br>Lionesses  | 2 | : | 0 | Whickham Fellside<br>Flames     | Pitch 2A |
|-------|---------------------------------|---|---|---|---------------------------------|----------|
| 13:43 | Norton & Stockton<br>Ancients   | 1 | : | 0 | Durham United<br>Leopards       | Pitch 2A |
| 13:56 | Washington Wildcats             | 1 | : | 0 | Chester le street Town<br>Girls | Pitch 2A |
| 14:09 | westerhope United<br>Lionesses  | 2 | : | 0 | Durham United<br>Leopards       | Pitch 2A |
| 14:22 | Washington Wildcats             | 1 | : | 0 | Norton & Stockton<br>Ancients   | Pitch 2A |
| 14:35 | Chester le street Town<br>Girls | 0 | : | 1 | Whickham Fellside<br>Flames     | Pitch 2A |
| 14:48 | westerhope United<br>Lionesses  | 2 | : | 0 | Washington Wildcats             | Pitch 2A |
| 15:01 | Whickham Fellside<br>Flames     | 1 | : | 0 | Durham United<br>Leopards       | Pitch 2A |
| 15:14 | Chester le street Town<br>Girls | 0 | : | 0 | Norton & Stockton<br>Ancients   | Pitch 2A |
| 15:27 | Durham United<br>Leopards       | 0 | : | 3 | Washington Wildcats             | Pitch 2A |
| 15:40 | Norton & Stockton<br>Ancients   | 1 | : | 0 | Whickham Fellside<br>Flames     | Pitch 2A |
| 15:53 | Chester le street Town<br>Girls | 0 | : | 0 | westerhope United<br>Lionesses  | Pitch 2A |
| 16:06 | Whickham Fellside<br>Flames     | 1 | : | 0 | Washington Wildcats             | Pitch 2A |
| 16:19 | Durham United<br>Leopards       | 0 | : | 0 | Chester le street Town<br>Girls | Pitch 2A |
| 16:32 | Norton & Stockton<br>Ancients   | 0 | : | 0 | westerhope United<br>Lionesses  | Pitch 2A |

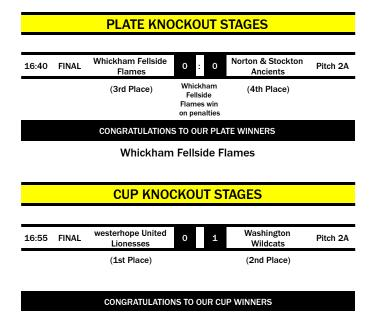
## **GROUP LEAGUE STANDINGS**

| POS | TEAM                            | GP | W | D | L | GF | GA | GD | PTS |
|-----|---------------------------------|----|---|---|---|----|----|----|-----|
| 1   | westerhope United<br>Lionesses  | 5  | 3 | 2 | 0 | 6  | 0  | 6  | 11  |
| 2   | Washington Wildcats             | 5  | 3 | 0 | 2 | 5  | 3  | 2  | 9   |
| 3   | Whickham Fellside<br>Flames     | 5  | 3 | 0 | 2 | 3  | 3  | 0  | 9   |
| 4   | Norton & Stockton<br>Ancients   | 5  | 2 | 2 | 1 | 2  | 1  | 1  | 8   |
| 5   | Chester le street Town<br>Girls | 5  | 0 | 3 | 2 | 0  | 2  | -2 | 3   |
| 6   | Durham United<br>Leopards       | 5  | 0 | 1 | 4 | 0  | 7  | -7 | 1   |

Top two teams progress to cup knockout. 3rd and 4th progress to plate knockout

# Under 10 Girls High Knockout

**Knockout Fixtures Confirmed** 



**Washington Wildcats** 

# **Under 11 Mid**

## **GROUP A FIXTURES**

| 13:30 | whitburn & Cleadon<br>Real         | 0 | : | 1 | Velocity Lions                     | Pitch 3A |
|-------|------------------------------------|---|---|---|------------------------------------|----------|
| 13:46 | Thornaby Town                      | 0 | : | 1 | Cleator Moor Celtic<br>Greens      | Pitch 3A |
| 14:02 | Velocity Lions                     | 2 |   | 0 | Bishop Auckland St<br>Mary's Kings | Pitch 3A |
| 14:18 | whitburn & Cleadon<br>Real         | 0 |   | 1 | Thornaby Town                      | Pitch 3A |
| 14:34 | Bishop Auckland St<br>Mary's Kings | 0 |   | 2 | Cleator Moor Celtic<br>Greens      | Pitch 3A |
| 14:50 | Velocity Lions                     | 3 | : | 1 | Thornaby Town                      | Pitch 3A |
| 15:06 | Cleator Moor Celtic<br>Greens      | 0 | : | 1 | whitburn & Cleadon<br>Real         | Pitch 3A |
| 15:22 | Thornaby Town                      | 1 | : | 0 | Bishop Auckland St<br>Mary's Kings | Pitch 3A |
| 15:38 | Cleator Moor Celtic<br>Greens      | 0 | : | 1 | Velocity Lions                     | Pitch 3A |
| 15:54 | Bishop Auckland St<br>Mary's Kings | 1 | : | 3 | whitburn & Cleadon<br>Real         | Pitch 3A |

## **GROUP A LEAGUE STANDINGS**

| POS | TEAM                               | GP | W | D | L | GF | GA | GD | PTS |
|-----|------------------------------------|----|---|---|---|----|----|----|-----|
| 1   | Velocity Lions                     | 4  | 4 | 0 | 0 | 7  | 1  | 6  | 12  |
| 2   | whitburn & Cleadon<br>Real         | 4  | 2 | 0 | 2 | 4  | 3  | 1  | 6   |
| 3   | Cleator Moor Celtic<br>Greens      | 4  | 2 | 0 | 2 | 3  | 2  | 1  | 6   |
| 4   | Thornaby Town                      | 4  | 2 | 0 | 2 | 3  | 4  | -1 | 6   |
| 5   | Bishop Auckland St<br>Mary's Kings | 4  | 0 | 0 | 4 | 1  | 8  | -7 | 0   |

Top two teams progress to cup knockout. 3rd and 4th progress to plate knockout

# **Under 11 Mid**

## **GROUP B FIXTURES**

| 13:30 | Westerhope United<br>Yellows    | 2 | : | 0 | Trimdon United                  | Pitch 3B |
|-------|---------------------------------|---|---|---|---------------------------------|----------|
| 13:54 | New Herrington<br>Sports Tigers | 0 | : | 2 | Burrodon Yellows                | Pitch 3B |
| 14:23 | New Herrington<br>Sports Tigers | 0 | : | 0 | Westerhope United<br>Yellows    | Pitch 3B |
| 14:47 | Trimdon United                  | 1 | : | 2 | Burrodon Yellows                | Pitch 3B |
| 15:16 | Burrodon Yellows                | 2 | : | 0 | Westerhope United<br>Yellows    | Pitch 3B |
| 15:40 | Trimdon United                  | 1 | : | 2 | New Herrington<br>Sports Tigers | Pitch 3B |

## **GROUP B LEAGUE STANDINGS**

| POS | TEAM                            | GP | W | D | L | GF | GA | GD | PTS |
|-----|---------------------------------|----|---|---|---|----|----|----|-----|
| 1   | Burrodon Yellows                | 3  | 3 | 0 | 0 | 6  | 1  | 5  | 9   |
| 2   | Westerhope United<br>Yellows    | 3  | 1 | 1 | 1 | 2  | 2  | 0  | 4   |
| 3   | New Herrington Sports<br>Tigers | 3  | 1 | 1 | 1 | 2  | 3  | -1 | 4   |
| 4   | Trimdon United                  | 3  | 0 | 0 | 3 | 2  | 6  | -4 | 0   |

Top two teams progress to cup knockout. Remaining teams progress to plate knockout

# Under 11 Mid Knockout

## **Knockout Fixtures Confirmed**

|                |        | PLATE KNO   | CKOLIT   | STACES   |          |
|----------------|--------|---|--|--|----------|
|                |        | FLAIL NING  | onoor .  | JIAGLS   |          |
| 16:30          | SEMI 1 | Cleator Moor Celtic<br>Greens   | 0 : 0  | Trimdon United   | Pitch 3A |
|                |        | (3rd Place A)   | Cleator Moor<br>Celtic<br>Greens win<br>on penalties   | (4th Place B)  |          |
| 16:30          | SEMI 2 | New Herrington<br>Sports Tigers   | 0 : 0  | Thornaby Town  | Pitch 3B |
|                |        | (3rd Place B)   | Thornaby<br>Town win on<br>penalties                   | (4th Place A)  |          |
| 17:20          | FINAL  | Cleator Moor Celtic<br>Greens   | 0 : 0  | Thornaby Town  | Pitch 3A |
|                |        |   | Thornaby<br>Town win on<br>penalties                   |  |          |
|                |        | CONGRATULATIONS   | S TO OUR PLA   | ATE WINNERS  |          |
|                |        | Thor  | naby Town  | l  |          |
|                |        |   |  |  |          |
|                |        | CUP KNO   | CKOUT S  | TAGES  |          |
|                |        | CUP KNO   | CKOUT S  |  |          |
| 16:55          | SEMI 1 | CUP KNOO  | O : 1  | TAGES  Westerhope United Yellows   | Pitch 3A |
| 16:55          | SEMI 1 |   |  | Westerhope United  | Pitch 3A |
| 16:55<br>16:55 | SEMI 1 | Velocity Lions  |  | Westerhope United<br>Yellows   | Pitch 3A |
|                |        | Velocity Lions (1st Place A)  | 0 : 1  | Westerhope United<br>Yellows<br>(2nd Place B)<br>whitburn & Cleadon                                      |          |
|                |        | Velocity Lions (1st Place A)  Burrodon Yellows                                  | 0 : 1  1 : 1  whitburn & Cleadon Real win on           | Westerhope United<br>Yellows<br>(2nd Place B)<br>whitburn & Cleadon<br>Real                              |          |
| 16:55          | SEMI 2 | Velocity Lions (1st Place A)  Burrodon Yellows (1st Place B)  Westerhope United | 0 : 1  1 : 1  whitburn & Cleadon Real win on penalties | Westerhope United<br>Yellows (2nd Place B)  whitburn & Cleadon<br>Real (2nd Place A)  whitburn & Cleadon | Pitch 3B |

whitburn & Cleadon Real